
Middle School Writing Using Writers, Inc. Lesson Plans 1998



This unit study was created in 1998 for my daughter as a writing class in middle school. Our writing curriculum (*Understanding Writing*) focused on grammar in middle school, but I still wanted the kids to write.

This is not a product.

We are just sharing our own notes to inspire you in your own lesson planning.

I don't remember where I got this book, but I thought the assignments looked interesting and fun. It worked out great.

We hope this will be a blessing and inspire you to create your own classes and unit studies.

Warmly,
Meredith Curtis & Laura Nolette
Meredith@powerlinecc.com
Laura@powerlinecc.com



Middle School Writing Using Writers, Inc. Lesson Plans

Text: Writer's Inc.: A Student Handbook for Writing & Learning by Patrick Sebranek, Verne Meyer, and Dave Kemper, Write Source, Houghton Mifflin Company, Wilmington, Massachusetts 01887; 1996.



September:

Week One: Read pgs. 003-058 "The Writing Process"

Write a descriptive paragraph about a person or room in this house.

Week Two: Revise paragraph according to 038. Discuss with Mom.

Week Three: Write a paragraph about a place you have visited, convincing someone

to visit also. Be very descriptive.

Week Four: Revise paragraph according to 038 and 039. Rewrite paragraph in three

ways: slang, informal English and semiformal English 040.



October:

Week One: Read 059-115.

Write four paragraphs: Narrative 105, Descriptive 106, Expository 107,

Persuasive 106.

Week Two: Read 116-138.

Write an essay about a person in our household. 136.

Revise according to 038 and 039.

Week Three: Write an essay about Mexico.137.

Revise according to 038 and 039.

Week Four: Write an essay about an object. 138.

Revise according to 038 and 039.



November

Week One: Read 277-288.

Write a personal reminiscence.

Week Two: Read 2889-293.

Write a reminiscence of Beezie. 289.

Week Three: Read 294-304.

Write a character profile.

Week Four: Read 306-310.

Write a historical profile (from Mexican history) 308.



Week One: Read 211-320.

Write a fictionalized Journal entry.

Week Two: Read 321-342.

Write about your pet peeve.

Week Three: Read 343-353.

Write an editorial on abortion or other political topic.

Week Four: Read 344-358.

Write an essay to explain a process.



February:

Week One: Read 359-360

Write a comparison essay.

Week Two: Read 361-362

Write a cause/effect essay.

Week Three: Read 363-364

Write a definition essay.

Week Four:Read 365--367.

Write an essay of argumentation.



Week One: Read 368-370.

Write a problem/solution essay.

Week Two: Read 371-385.

Write two business letters and address one envelope.

Week Three: Read 386-395

Write a letter of application, a resume, and a follow-up letter.

Week Four: Read 396-397.

Write instructions.

We hope you enjoyed these "Good Old Days" lesson plans that we used to homeschool our children years ago. They are compliments of Powerline Productions.

Our Websites



powerlineprod.com/ meredithcurtis.com/ joyfulandsuccessfulhomeschooling.com/ jshomeschooling.com/ finishwellcon.com/

Print Books Available @ amazon.com/ (look up Books by Title)

E-books Available at <u>powerlineprod.com/</u> <u>currclick.com/browse/pub/247/Powerline-Productions</u>

Contact Us: <u>Laura@powerlinecc.com</u> & <u>Meredith@powerlinecc.com</u> & <u>PastorMike@powerlinecc.com</u>

Please Like Us on Facebook:

facebook.com/PowerlineProductionsInc/


We offer Unit Studies, Cookbooks, History Celebrations, One-Credit High School Courses, How-to-Homeschool Books, and Other Resources to Help You Be a World Changer & Raise World Changers.

Resources available at PowerlineProd.com:










Teach History the Fun Way















































High School Courses





